

इरकॉन इंटरनेशनल लिमिटेड



(भारत सरकार का उपक्रम)

IRCON INTERNATIONAL LIMITED

(A Govt. of India Undertaking)

An integrated Engineering and Construction Company

IRCON/SECY/STEX/124	24 th May, 2023
BSE Limited	National Stock Exchange of India Limited
Listing Dept./ Dept. of Corporate Services	Listing Department
Phiroze Jeejeebhoy Towers	Exchange Plaza, Plot no. C/I, G Block
Dalal Street	Bandra –Kurla Complex,
Mumbai – 400001	Bandra (East) Mumbai – 400051
बीएसई लिमिटेड	नेशनल स्टॉक एक्सचेंज ऑफ इंडिया लिमिटेड
लिस्टिंग विभाग / कॉपोरेट सेवा विभाग	लिस्टिंग विभाग
पी. जे. टावर्स,	एक्सचेंज प्लाजा,
दलाल स्ट्रीट,	प्लॉट नं. सी / आई.जी. ब्लॉक,
मुंबई– 400001	बांद्रा-कुर्ला कॉम्प्लेक्स, बांद्रा (पूर्व), मुंबई-400051
Scrip code / ID: 541956 / IRCON	Scrip Code: IRCON

Ref.: Regulation 30 of SEBI (Listing Obligations and Disclosure Requirements) Regulations, 2015

Sub.: Intimation of Investor Presentation- Q4 & FY23/ निवेशक प्रस्तुति की सूचना -Q4 और FY23

Dear Sir/ Madam, महोदय / महोदया,

Pursuant to Regulation 30 of the SEBI (Listing Obligations and Disclosure Requirements) Regulations, 2015, please find attached the copy of Investor Presentation for the quarter & Financial Year ended on 31st March, 2023.

सेबी (सूचिबद्धता दायित्व एवं प्रकटीकरण अपेक्षाए) विनियमन, 2015 के विनियम 30 के अनुसार, कृपया 31 मार्च, 2023 को समाप्त तिमाही और वित्तीय वर्ष के लिए निवेशक प्रस्तुति की प्रति संलग्न है।

कृपया उपरोक्त जानकारी को रिकॉर्ड पर लें।

धन्यवाद, **भवदीया**, कृते **इरकॉन इंटरनेशनल लिमिटेड**

(रितु अरोड़ा) कम्पनी सचिव एवं अनुपालन अधिकारी सदस्यता क्र.: FCS 5270





Ircon International Limited

Analyst Presentation Q4 & FY23

24th May 2023

SAFE HARBOUR

No representation or warranty, express or implied, is made as to, and no reliance should be placed on, the fairness, accuracy, completeness or correctness of the information or opinions contained in this presentation. Such information and opinions are in all events not current after the date of this presentation.

Certain statements made in this presentation may not be based on historical information or facts and may be "forward looking statements" based on the currently held beliefs and assumptions of the management of **IRCON** ("**Company**" or "**Ircon International Ltd**."), which are expressed in good faith and in their opinion reasonable, including those relating to the Company's general business plans and strategy, its future financial condition and growth prospects and future developments in its industry and its competitive and regulatory environment.

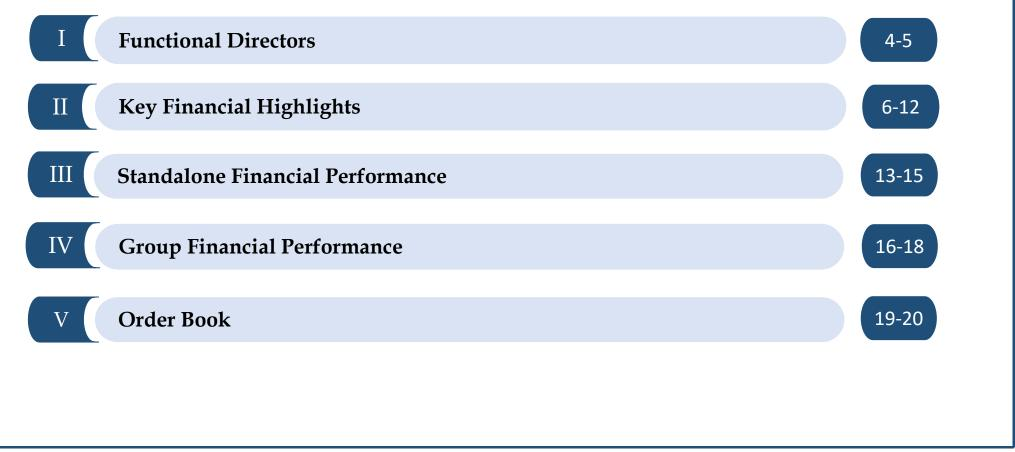
Forward-looking statements involve known and unknown risks, uncertainties and other factors, which may cause the actual results, financial condition, performance or achievements of the Company or industry results to differ materially from the results, financial condition, performance or achievements expressed or implied by such forward-looking statements, including future changes or developments in the Company's business, its competitive environment and political, economic, legal and social conditions. Further, past performance is not necessarily indicative of future results. Given these risks, uncertainties and other factors, viewers of this presentation are cautioned not to place undue reliance on these forward-looking statements. The Company disclaims any obligation to update these forward-looking statements to reflect future events or developments.

This presentation is for general information purposes only, without regard to any specific objectives, financial situations or informational needs of any particular person. This presentation does not constitute an offer or invitation to purchase or subscribe for any securities in any jurisdiction, including the United States. No part of it should form the basis of or be relied upon in connection with any investment decision or any contract or commitment to purchase or subscribe for any securities. None of our securities may be offered or sold in the United States, without registration under the U.S. Securities Act of 1933, as amended, or pursuant to an exemption from registration there from. This presentation is confidential and may not be copied or disseminated, in whole or in part, and in any manner.





Table of Contents





I. Functional Directors





Functional Directors (as on 24.05.2023)



Shri Brijesh Kumar Gupta,

Chairman & Managing Director (Additional Charge)

- Holds BE in Civil Engineering from Jiwaji University, Gwalior and PG degree in applied mechanics from IIT, Delhi.
- Belongs to IRSE and is Additional Member (Civil Engg.), Railway Board.
- Has experience of more than 37 years in Railways especially in execution and management of Railway Projects.



Smt. Ragini Advani

Director (Finance)

- Chartered Accountant and Cost Accountant with Ranks
- Rich and varied experience of more than 25 years in Corporate Finance, valuations, merger & acquisitions, treasury etc.
- Previously worked with EIL, NTPC SAIL Power Co. Pvt. Ltd., KPMG etc.



Shri Parag Verma

Director (Works)

- Holds post graduate in engineering with more than 31 years of experience.
- Core strength in project planning, estimation and conceptualisation and structuring of projects.
- Has varied experience of establishing Subsidiaries, JVs, projects in PPP model, stations developments and business developments etc.



Shri Sandeep Jain

Director (Projects) (Additional Charge)

- Holds Bachelors' degree in Civil Engineering from NIT, Jaipur
- Belongs to IRSE 1992 Batch and is Executive Director Planning (Civil & PSU), Railway Board
- Has experience of more than 29 years in the Railways.

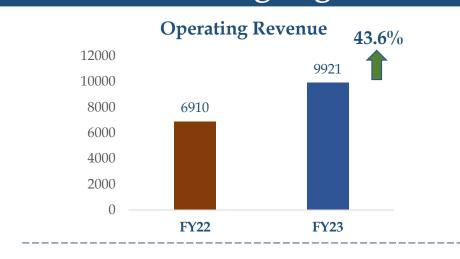


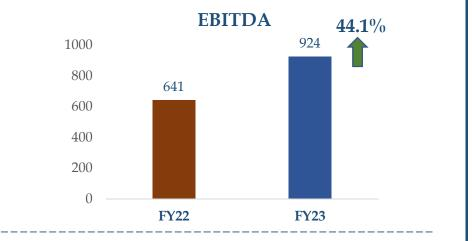
II. Key Financial Highlights

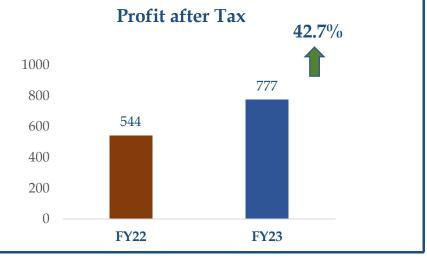




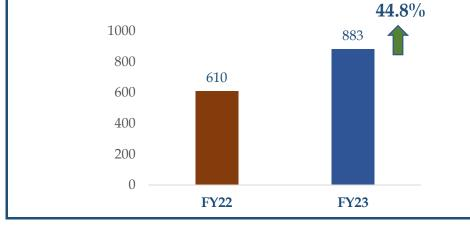
FY23 Financial Highlights (Standalone)







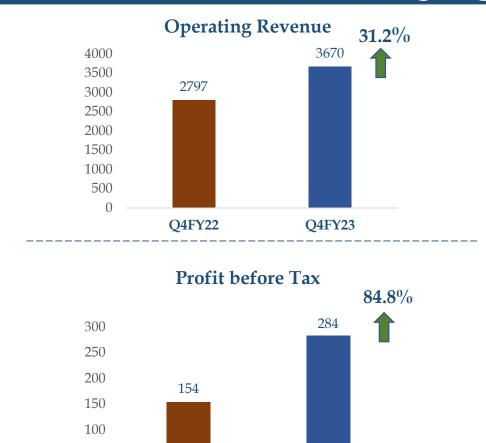






Q4FY23 (Y-o-Y) Financial Highlights (Standalone)

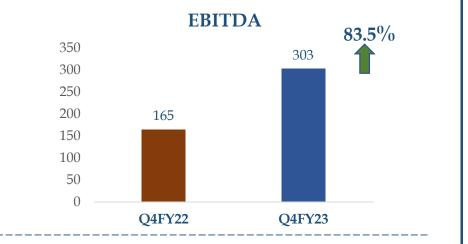
Q4FY23

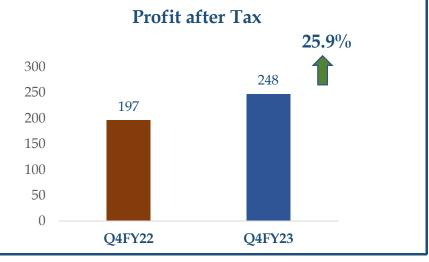


50

0

Q4FY22

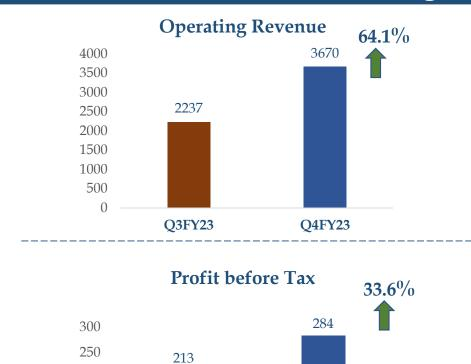




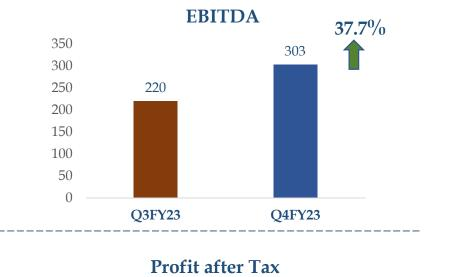


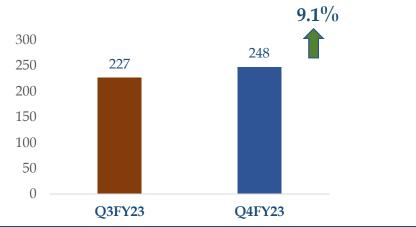
Q4FY23 (Q-o-Q) Financial Highlights (Standalone)

Q4FY23



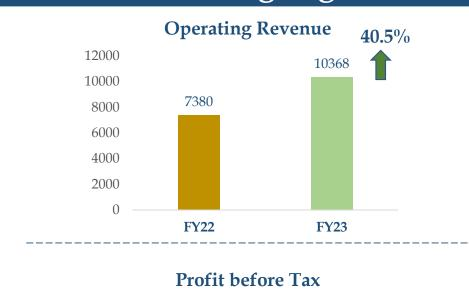
Q3FY23

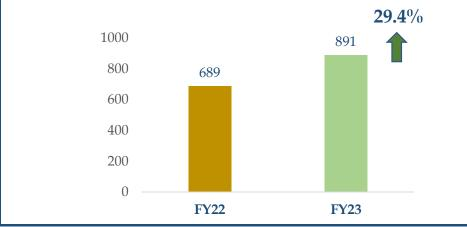


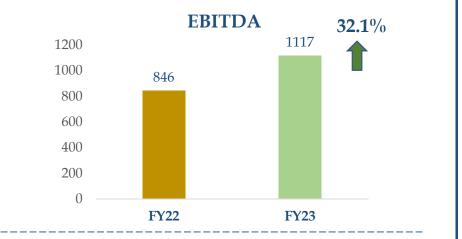


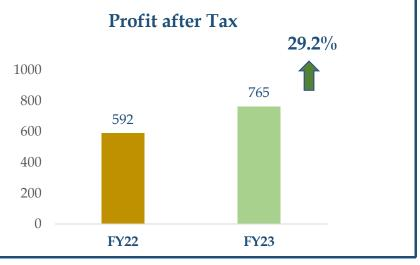


FY23 Financial Highlights (Consolidated)



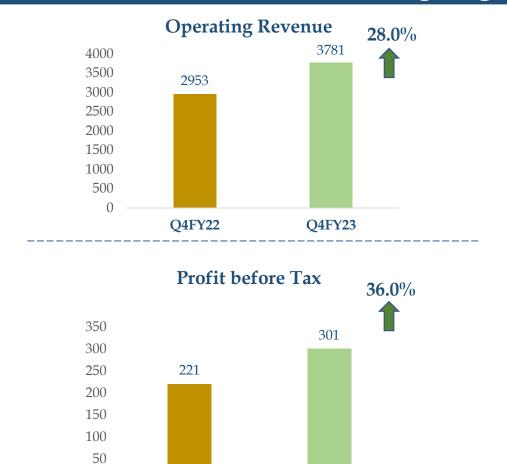








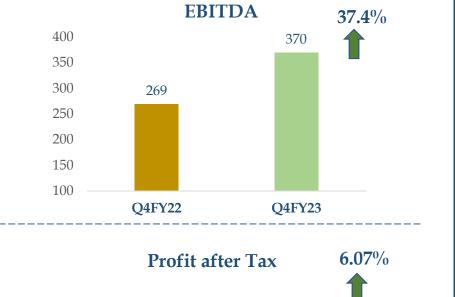
Q4FY23 (Y-o-Y) Financial Highlights (Consolidated)



Q4FY23

0

Q4FY22

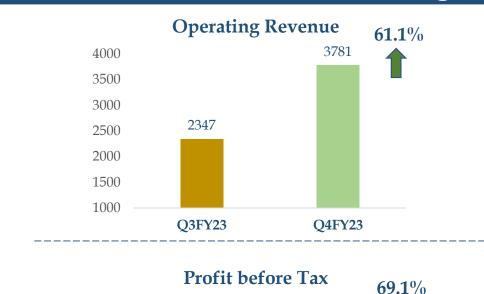




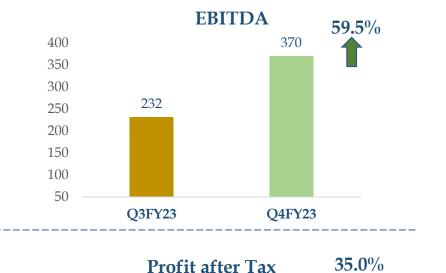


Q4FY23 (Q-o-Q) Financial Highlights (Consolidated)

Q4FY23



Q3FY23







III. Standalone Financial Performance



Income Statement (*Standalone – Q4FY23*)

(Rs. Crore)

ileon


Particulars	Q4-FY23	Q3-FY23	Q-o-Q (%)	Q4-FY22	Y-o-Y (%)
Operating Revenue	3669.93	2236.86	64.1%	2797.08	31.2%
Total Expenses (Excl. Depreciation & Finance Cost)	3470.52	2109.79	64.5%	2699.76	28.6%
Core EBITDA	199.41	127.07	56.9%	97.32	104.9%
Core EBITDA Margins (%)	5.43%	5.68%	(25 bps)	3.48%	195 bps
Depreciation	17.39	6.80	155.7%	9.18	89.4%
Finance Cost	1.60	0.59	171.2%	2.29	(30.1%)
Other Income	104.04	93.27	11.6%	68.04	52.9%
Profit Before Tax	284.46	212.95	33.6%	153.89	84.9%
Tax	36.28	(14.47)		(43.20)	
Profit After Tax	248.18	227.42	9.1%	197.09	25.9%
PAT Margin (%)	6.58%	9.76%	(318 bps)	6.88%	(30 bps)
Other Comprehensive Income (Net of Tax)	1.97	(1.55)		5.23	(62.3%)
Total Comprehensive Income	250.15	225.87	10.8%	202.32	23.6%
EPS Diluted (INR) (Face value Rs.2 per share)	2.64	2.42	9.1%	2.10	25.7%

Income Statement (*Standalone - Annual*)

Particulars	FY23	FY22	Y-o-Y (%)
Operating Revenue	9921.20	6910.15	43.6%
Total Expenses (Excl. Depreciation & Finance Cost)	9337.91	6540.08	42.8%
Core EBITDA	583.29	370.07	57.60
Core EBITDA Margins (%)	5.88%	5.36%	52 bps
Depreciation	37.73	27.49	37.3%
Finance Cost	2.80	3.37	(16.9%)
Other Income	340.43	270.85	25.7%
Profit Before Tax	883.19	610.06	44.8%
Tax	106.36	65.74	61.8%
Profit After Tax	776.83	544.32	42.7%
PAT Margin (%)	7.57%	7.58%	(1 bps)
Other Comprehensive Income (Net of Tax)	11.11	4.05	174.3%
Total Comprehensive Income	787.94	548.37	48.7%
EPS Diluted (INR)*	8.26	5.79	42.7%

ileon

(Rs. Crore)



IV. Group Financial Performance



Income Statement (*Consolidated* – Q4FY23)

(Rs. Crore)

ileon

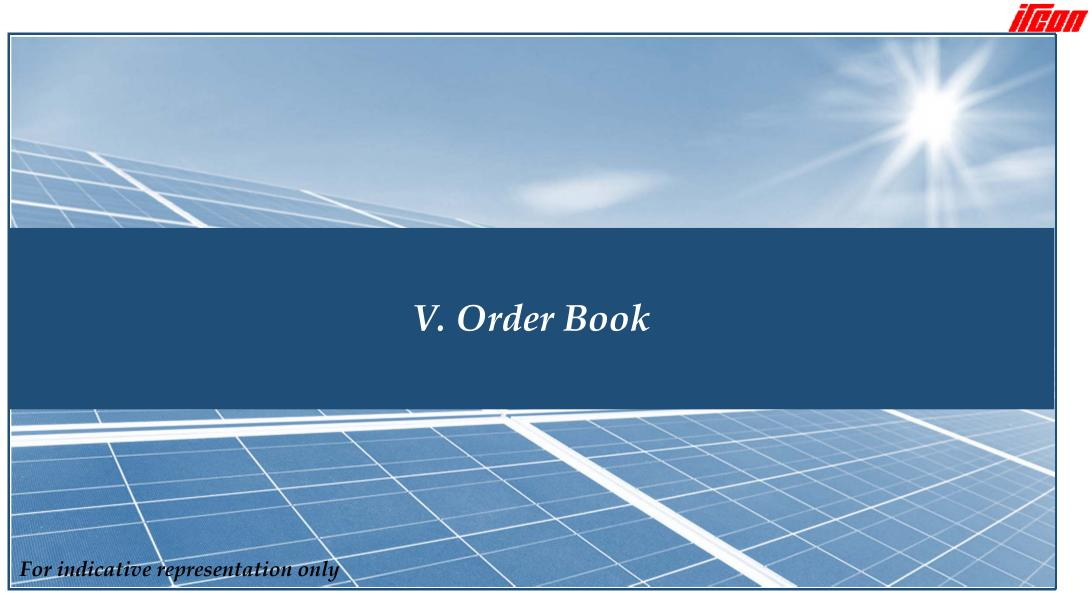
Particulars	Q4-FY23	Q3-FY23	Q-o-Q (%)	Q4-FY22	Y-o-Y (%)
Operating Revenue	3780.66	2346.51	61.1%	2952.59	28.1%
Total Expenses (Excl. Depreciation & Finance Cost)	3597.51	2181.16	64.9%	2769.43	29.9%
Core EBITDA	196.61	156.32	25.8%	210.97	(6.8%)
Core EBITDA Margins (%)	5.20%	6.66%	(146 bps)	7.15%	(195 bps)
Depreciation	35.69	24.10	48.1%	26.36	35.4%
Finance Cost	33.22	29.70	11.9%	21.66	53.4%
Other Income	173.01	75.40	129.5%	58.12	197.7%
Profit Before Tax	300.71	177.92	69.0%	221.07	36.0%
Tax	44.23	(12.08)		(20.74)	
Profit After Tax	256.48	190.00	35.0%	241.81	6.1%
PAT Margin (%)	6.49%	7.85%	(136 bps)	8.03%	(154 bps)
Other Comprehensive Income (Net of Tax)	1.97	(1.55)		5.22	(62.3%)
Total Comprehensive Income	258.45	188.45	37.2%	247.03	4.6%
EPS Diluted (INR) (Face value Rs.2 per share)	2.73	2.02	35.2%	2.57	6.2%

Income Statement (*Consolidated - Annual*)

(Rs. Crore)


ileon

Particulars	FY23	FY22	Y-o-Y (%)
Operating Revenue	10367.93	7379.67	40.5%
Total Expenses (Excl. Depreciation & Finance Cost)	9664.79	6800.11	42.1%
Core EBITDA	734.58	639.50	14.9%
Core EBITDA Margins (%)	7.09%	8.67%	(158 bps)
Depreciation	107.46	95.17	12.9%
Finance Cost	118.08	61.72	91.3%
Other Income	381.96	206.04	85.4%
Profit Before Tax	891.00	688.65	29.4%
Tax	125.77	96.38	30.5%
Profit After Tax	765.23	592.27	29.2%
PAT Margin (%)	7.12%	7.81%	(69 bps)
Other Comprehensive Income (Net of Tax)	11.06	4.04	173.8%
Total Comprehensive Income	776.29	596.31	30.2%
EPS Diluted (INR)*	8.14	6.30	29.2%
Note: IRCON had issued Bonus issues in the ratio of 1:1 in May	2021.		





Order Book – Rs.35,195 crore (as on 31.03.2023)



For Further Information:

Shri B. Mugunthan Chief Financial Officer Ircon International Limited Tel: 011-26530459 E-mail: mugunthan@ircon.org Shri Sachin Garg Manager Finance Ircon International Limited Tel: 011-26545368 E-mail: sachin.garg@ircon.org

ПНПП





Thank You

